Genie® GS™-4046

Specifications

Models	GS-4046 E-Drive	
Measurements	US	Metric
Working height max indoor ⁽¹⁾	45 ft 2 in	13.94 m
Working height max outdoor ⁽¹⁾	29 ft	9.00 m
Platform height max indoor	39 ft 2 in	11.94 m
Platform height max outdoor	23 ft	7.01 m
B Platform height - stowed	4 ft 9 in	1.45 m
Platform length - outside	7 ft 5 in	2.26 m
Platform length - outside, extended	10 ft 5 in	3.18 m
Slide-out platform extension deck - length	3 ft	0.91 m
D Platform width - outside	3 ft 10 in	1.16 m
Guardrail height	3 ft 7 in	1.10 m
Toeboard height	6 in	15 cm
■ Height - stowed (folding rails)	8 ft 5 in	2.57 m
Height - stowed (rails lowered)	6 ft 6 in	1.98 m
Carry Length machine - stowed	8 ft 2 in	2.48 m
Carry Length machine - stowed, extended	11 ft 6 in	3.51 m
G Width	3 ft 10 in	1.17 m
(1) Wheelbase	6 ft 1 in	1.85 m
Ground clearance (center) - pothole guards retracted	5 in	12 cm
Ground clearance - pothole guards deployed	0.9 in	2.30 cm

luctivi	

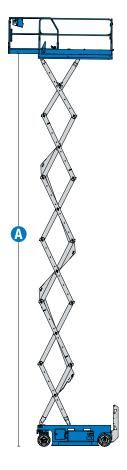
Productivity		
Maximum platform occupancy (in/out)	3/1	3/1
Lift capacity	770 lb	350 kg
Lift capacity - extension deck extended	250 lb	113 kg
Max. platform drive height	39 ft 2 in	11.94 m
Drive speed - stowed	2.0 mph	3.2 km/h
Drive speed - raised	0.5 mph	0.8 km/h
Gradeability - stowed ⁽²⁾	25 %	25 %
Turning radius - inside/outside	0/7 ft 6 in	0/2.29 m
Lifting speed - raise/lower	71/41 sec	71/41 sec
Tilt sensor activation (front to back/side to side)	3°/1.5°	3°/1.5°
Tires - solid non-marking	15×5 in	38×13 cm

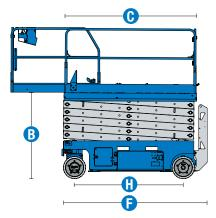
Power

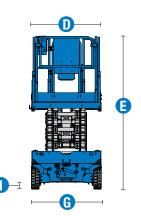
Power	24 V DC (4x 12 V 300	24 V DC (4x 12 V 300	
	Ah)	Ah)	
Hydraulic tank capacity (E-Drive)	4.9 gal	18.5 L	
Weight ⁽³⁾ and Floor Loading ⁽⁴⁾			
Weight	6,871 lb	3,117 kg	
Tire load max.	2,735 lb	1,241 kg	
Tire contact pressure	170.3 psi	1,174 kPa	
Occupied floor pressure	275 psf	13.17 kPa	

Cound and Vibration Lovele

Sound and vibration Levels		
Sound Pressure level (ground workstation)	< 70 dBA	<70 dBA
Sound Pressure level (platform workstation)	< 70 dBA	<70 dBA
Vibrations	< 2.5 m/s ²	< 2.5 m/s ²











 ⁽¹⁾ The metric equivalent of working height adds 2 m to platform height. US adds 6 ft to platform height.
(2) Gradeability applies to driving on slopes and may vary depending on options and machine configurations. See operator's manual for details regarding slope ratings.
(3) Weight refers to standard configuration and may vary depending on options and/or country standards.
(4) Floor loading information is approximate and may vary depending on options and machine configurations. It should be used only with adequate safety factors.

Genie® GS™-4046

Models

• GS-4046, E-Drive

Op	tion availability S	S+	Bt0
<u></u>	AGM Maintenance-free batteries		0
Power	Rear recessed charger receptacle	V	V
Ро			
	Power to platform with RCBO	0	0
	Power to platform, no RCBO	V	V
	Air line to platform		
	Automotive-style horn	0	0
	Lift Tools Work Tray	0	
	AC power to platform	V	V
_	Descent, tilt and motion alarm	V	V
Platform	Diamond plate platform	V	V
발	Dual LED flashing beacons	V	V
<u>P</u>	Electric horn	V	V
	Folding rails, Full-height swing gate	V	V
	Lanyard attachment points	V	V
	Platform control guard	V	V
	Platform load sense system	V	V
	Proportional drive and lift	V	V
	Slide out extension deck	V	V
	SmartLink dual zone control system	✓	V
	Lift Connect Telematics	0	0
	Lift Connect with Access Manager upgrade	0	0
	Eco32 biodegradable hydraulic oil	0	0
	Auxiliary platform lowering	V	V
.0	Dual front wheel AC electric drive motors	V	V
SS	Electric brake release	V	V
Chassis	Fork pockets	V	V
0	On board diagnostic system with battery indicator		V
	Pothole protection	V	V
	Solid non-marking tires	V	V
	Tech Pro Link connector	V	V
	Tie-down and lifting points	V	V

S Standard S+ Standard + Bt0 Build to Order **Options**







Indoor & Outdoor Use

Side Forklift Pockets

E-Drive



Genie Genuine Accessories(1)

- Lift Tools Productivity Tools
- Lift Connect Telematics
- Tech Pro Link Handheld Device

(1) More accessories available from Genie Genuine Parts.

Product specifications are subject to change without notice or obligation. Photographs and/or drawings herein are for illustrative purposes only. Refer to the appropriate Operator's Manual for instructions on proper equipment use. Failure to follow instructions in the Operator's Manual may result in serious injury or death. The only warranty applicable to our equipment is the standard written warranty applicable to the particular product and sale and we make no other warranty, express or implied. Products and services listed may be trademarks, service marks or trade names of Terex Corporation and/or their subsidiaries in the USA and many other countries. Terex, Genie, Quality By Design, Xtra Capacity, Lift Power, Lift Guard, Lift Tools, Lift Connect and Tech Pro Link are registered trademarks of Terex Corporation or its subsidiaries.



